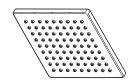


Showerhead

973-313A Finish(A) 973-313J Finish(*J*) 973-313Y Finish(Y)



Specifications

Features

- 1.75 GPM Flow Rate
- Single-Function Showerhead
- Shower Arm and Flange Not Included
- Easy To Clean Nozzles
- Order 941-055 For 1.5GPM Showerhead Insert
- Limited Lifetime Warranty



Code Compliance

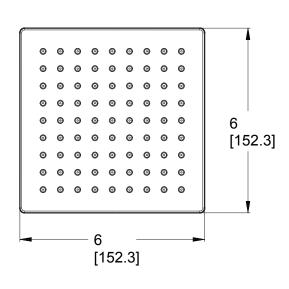


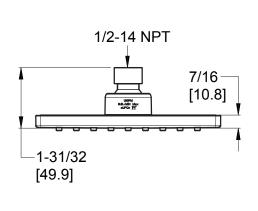
• Single-Function Showerhead



- IAPMO Certified to ASME A112.18.1/CSA B125.1
- EPA WaterSense Certified
- CEC Certified/CALGreen Compliant

Dimensions





SS-973-313X